

AEAM Core Eurozone Government Bond Index Fund

Factsheet as at 31 March 2025

This is a marketing communication

Portfolio objective

The Fund invests, directly or indirectly, in euro-denominated government securities of countries in the Core Eurozone benchmark. The fund follows a passive investment strategy. The investment policy is aimed at following the benchmark as closely as possible.

Performance

Past performance does not predict future returns.

Annualized performance

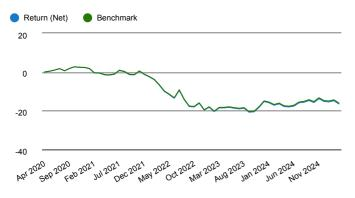
	1MO	змо	YTD	1YR	3YR	5YR	7YR	10YR	SI
Return Annualized (Net)	-1.96	-1.56	-1.56	-0.09	-3.60	-3.55	-1.61	-1.11	1.49
Benchmark Annualized	-1.98	-1.54	-1.54	-0.02	-3.51	-3.44	-1.51	-1.02	1.59

Discrete annual performance

The table below shows performance over rolling discrete 12-month periods.

	2025	2024	2023	2022	2021
Return (Net)	-0.09	2.60	-12.62	-6.22	-0.62
Benchmark	-0.02	2.74	-12.55	-6.13	-0.46
	2020	2019	2018	2017	2016
Return (Net)	3.04	3.81	1.04	-1.34	0.45
Benchmark	3.07	3.92	1.15	-1.26	0.54

Cumulative five-year performance



The cumulative performance is based on total return data excluding management, service and entry or exit fees.

Key facts

Investment vehicle	AEAM Funds
Fund Launch	15 December 2006
Share Class Launch	15 December 2006
Benchmark	ICE BAML Core Eurozone Government Bond Index (Customized
SFDR Classification	1
Base Currency	EUF
Fund Size	2,542,417,579
NAV	11.3
Fund Structure	FGF
Investment Manager	Aegon Investment Management B.V
Sedol	
ISIN	NL000919784
Dividend Strategy	No dividend distribution
Valuation Point	17:00 CE

Costs

Management Fee	0.07%
Service Fee	0.06%
Subscription Fee	0.02%
Redemption Fee	0.02%
Ongoing Charges Fee	0.13%

The service fee is inversely scaled related to the fund size. The maximum applicable service fee is presented. The cost of investing will impact your investment. The return will be reduced by the fees and expenses that may be incurred in managing the investment. Fees may have a compounding effect. The ongoing charge figure is based on the actual expenses incurred in 2023.

Statistics

	1YR	3YR	5YR	SI
Tracking Error Active (Net)	0.22	0.15	0.12	0.17
Information Ratio (Net)	-0.32	-0.68	-0.91	-0.44

Risk and reward profile



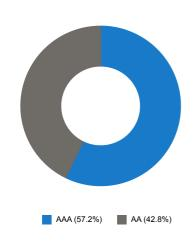
Lower risk / potentially lower rewards

Higher risk / potentially higher rewards

Sector allocation (%)

	Portfolio	Benchmark
Treasuries	100.0	99.9
Sovereign	0.0	0.1

Rating allocation



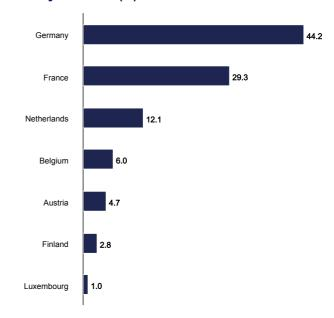
Currency allocation (%)

	Portfolio pre-hedge	Portfolio post-hedge
EUR	100.0	100.0

Top 10 holdings (%)

	Portfolio
GERMANY (FEDERAL REPUBLIC OF) 0% 2026-08-15	4.5
GERMANY (FEDERAL REPUBLIC OF) 0% 2029-08-15	4.3
FRANCE (REPUBLIC OF) 0.5% 2029-05-25	3.5
FRANCE (REPUBLIC OF) 1.25% 2034-05-25	3.4
FRANCE (REPUBLIC OF) 5.5% 2029-04-25	3.3
GERMANY (FEDERAL REPUBLIC OF) 4.75% 2028-07-04	3.2
GERMANY (FEDERAL REPUBLIC OF) 0% 2031-08-15	2.8
FRANCE (REPUBLIC OF) 0.25% 2026-11-25	2.8
GERMANY (FEDERAL REPUBLIC OF) 0% 2030-08-15	2.7
NETHERLANDS (KINGDOM OF) 0.25% 2029-07-15	2.5

Country allocation (%)





Disclosures

For Professional Investors only and not to be distributed to or relied upon by retail clients.

This is a marketing communication. Please refer to the Prospectus of the Fund and to the Key Investor Information Document before making any final investment decisions. The relevant documents can be found at aegonam.com. The principal risk of this product is the loss of capital.

Past performance is not a guide to future performance. Outcomes, including the payment of income, are not guaranteed.

Costs may increase or decrease as a result of currency and exchange rate fluctuations.

All data is sourced to Aegon Asset Management unless otherwise stated. The document is accurate at the time of writing but is subject to change without notice. Data attributed to a third party ("3rd Party Data") is proprietary to that third party and/or other suppliers (the "Data Owner") and is used by Aegon Investment Management B.V. under licence. 3rd Party Data: (i) may not be copied or distributed; and (ii) is not warranted to be accurate, complete or timely. None of the Data Owner, Aegon Investment

Management B.V. or any other person connected to, or from whom Aegon Investment Management B.V. sources, 3rd Party Data is liable for any losses or liabilities arising from use of 3rd Party Data.

The subject fund of this marketing is a Netherlands domiciled Alternative Investment Fund. Aegon Investment Management BV is the Alternative Investment Fund Manager. Aegon Investment Management B.V. is registered with the Netherlands Authority for the Financial Markets as a licensed fund management company. On the basis of its fund management license Aegon Investment Management B.V. is also authorised to provide individual portfolio management and advisory services.

This fund is also marketed as MM Core Eurozone Government Bond Index Fund.

This report is based on the so-called "look through" principle. In other words, by looking through the Investment funds insight is provided in the positions of the securities at the lowest level. Via Aegon Investment Management B.V. you also may invest, directly or indirectly, in funds that are not administered by Aegon Investment Management B.V. We would point out that the funds that are not administered by Aegon Investment Management B.V., are not included in the look through reports. Therefore, we are unable to deliver a complete "look through". Consequently, we may not be able to give you full insight in the risks of your investments based on these reports. Please revert to our website for a glossary and the prospectus.

